


71 X-RAY MAG : 17 : 2007 EDITORIAL FEATURES TRAVEL NEWS EQUIPMENT BOOKS SCIENCE & ECOLOGY EDUCATION PROFILES PORTFOLIO CLASSIFIED



How we like to see reefs. healthy and diverse







A ball on three surfaces illustrate the three basic modes of stability. The ball on a flat surface will just roll and come to rest somewhere else. The ball in a bowl will come to rest in the middle—this is a stable equilibrium. The ball balancing on a peak is also in a equilibrium, but in a unstable one, as it will roll off at the slightest disturbance

We are well acquainted with the travel catalogue depiction of coral reefs as pristine and colourful shallow-water assemblages of structures and shapes, dominated by scleractinian corals teeming with diverse life forms. Like most other ecosystems in a stable state, reefs usually reassemble themselves after regular disturbances such as tropical hurricanes or disease outbreaks. However, with the addition of human impacts many contemporary coral reefs increasinaly fail to reaenerate after major impacts, and instead have undergone a rapid shift to an alternate state. In other words, they become something else and often quite different. The most familiar of these transitions is from dominance by corals to dominance by fleshy seaweed, although several other transitions have been documented. The extent to which alternate states

not well understood. Such a process during which an otherwise stable ecosystem changes into another stable state is called a phase shift.

Stability & phase shifts Many complex systems—ecosystems, economies—exhibits a dynamic behaviour by which they revert back to a stable equilibrium after minor or lesser pertubations from the outside. This is thanks to various buffer and corrective mechanisms. which kick in with growing effect the further away from the steady state equilibrium the system are

the middle. Unless, that is, you shake the bowl so violently that the ball falls out. And in that case, auestion is, where does the ball end up then?

Where do coral reefs end up?

Regarding coral reef ecosystems, on the other hand, there has been little success in predicting such regime or phase shifts. Mainly because the increased instability of coral reef ecosystems

and their state prior to their collapses has often gone unrecognized, even on reefs which have been well studied.

In the news section of this issue of the magazine there is another, yet similar, casestory about a shifted ecosystem.

Scallops along the eastern seaboard of the US are now being overgrazed by cownose rays because the sharks that used to keep the ray population in check have been over-fished. That over-fishing can have such devastating knockon effects all the way through the ecosystem is hardly surprising as it has happened numerous times in the past.

This cryptic loss of coral reef resilience the Caribbean, leading to a near total collapse of the populations and precipican manifest itself in numerous ways. For example, in the Caribbean, the coltating macro-algal blooms that still persist today. In addition, remnant coral populapse of many coral reefs was long preceded by dwindling stocks of fishes and lations are further affected by increasingincreased nutrient and sediment runoff ly prevalent coral disease and bleaching from land. In the 1950s, what prevented blooms of macroalgae from smothering the reefs was the increasing presence of a sinale species of sea urchin, Diadema antillarum, which grazed upon the algae. This is an example of a buffering mechanism that kicks in acting to return the system to its steady state—the ball

induced by alobal warming. The ball fell out of the bowl all together. **In retrospect**, it is now clear that long before the present widespread loss of coral cover, many Caribbean reefs were on an unrecognized trajectory to collapse. The symptoms included loss of

seeks to roll back. In the 1970s, the densimacro-fauna and reduced fish stocks. ties of Diadema reached extraordinarily And as the fishes role as the dominant high levels on overfished reefs, averagherbivores were gradually replaced by ing more than ten individuals per square a single species of sea urchins, this led to metre in shallow waters. In 1983, the destructive overgrazing and bioerosion by food-limited sea urchins, and reduced magnitude and crowded conditions of Diadema populations eventually led to recruitment of corals. Let us look further an epidemic, which spread throughout into the dynamics of these phase shifts.





How did it come to this? A reef laid barren by the overgrazing of sea urchins

are stable or reversible is presently

brought. A very

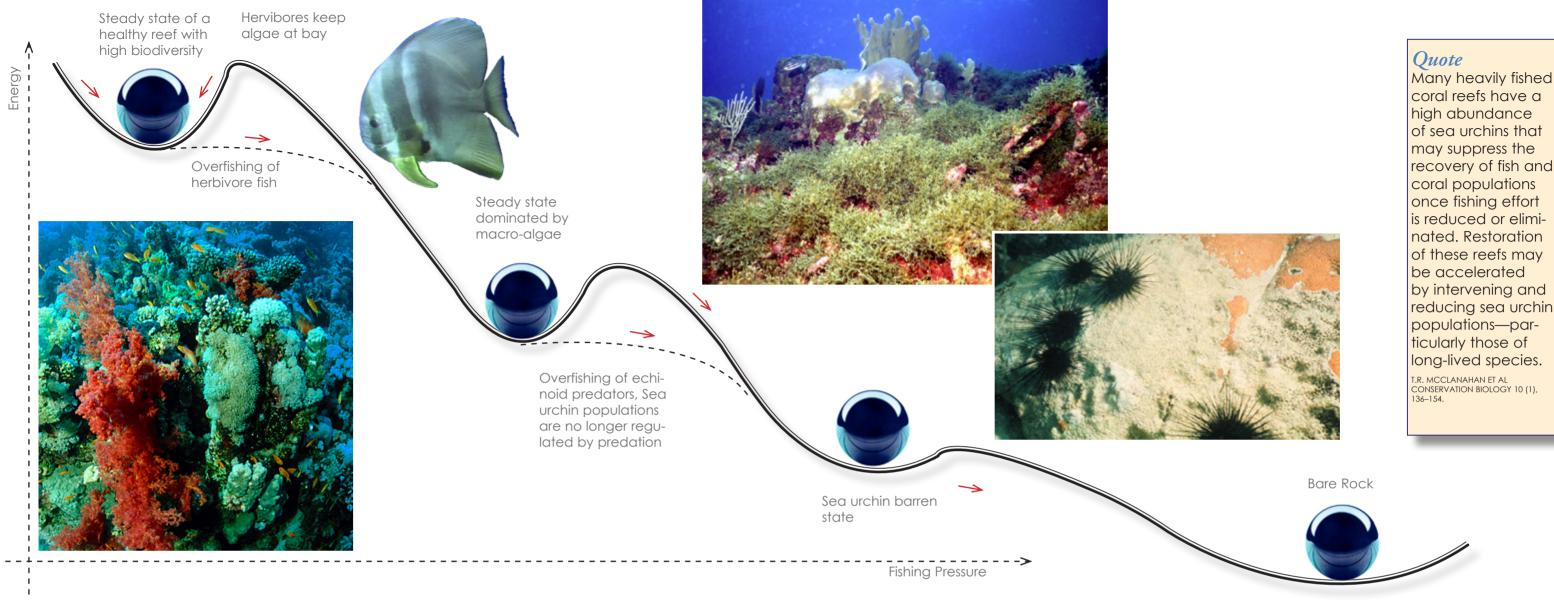
simple model of

this principle is a

ball in bowl. The

ball will always

come to rest in



A simplified model of the correlation between fishing pressure and the structure, or state, of the reef ecosystem. As the fishing pressure grows the reefs collapses into a succession of steady states in a process that is, at worst, irreversible, and at best, difficult and time consuming to reverse.

Restoration of ecosystems is very costly and takes many years. Once again, prevention is such a better strategy than curing after the fact. As regards to the Great Barrier Reef, inputs of sediment and nutrients from land have increased fourfold since Europeans settled, while the numbers of turtles, dugongs and other macrofauna have greatly decreased. Comparisons of adjacent reefs open and closed to fishing today indicate that the biomass of targeted reef fishes has been reduced by up to 60 percent, causing substantial changes in the abundance of their prey.

Coral cover has significantly declined over the last 40 years, reflecting the impacts of three successive major outbreaks of crown-of-thorns starfish and two large-scale bleaching events in 1998 and 2000. In 2003, more than half the reefs sampled had less than ten percent cover.

But how is coral cover linked to the fish abundance and diversity?

It has something to do with nutrient cycling. A healthy coral reef is a diverse, highly productive community able of thriving in waters that are actually exceptionally poor in dissolved nutrients.

In other words, reefs accomplish fixing high amount of carbon even in the relative absence of dissolved nitrogen and phosphate, which we all know as the main components of fertilizers. The secret to the success of the coral reefs is commonly believed to be the highly efficient recycling of nutrients in the system, particularly within the corals, where the symbiosis between the

zooxanthellae algae living inside the tissues of the cnidarian host has been fine-tuned to conserving key nutrients very effectively. The algae harness energy from sunlight and fix carbon by photosynthesis. Energy from this source is provided to the polyp host in return for exclusive access to the wastenutrients produced by the host. These wastes (N and P) function to fertilize the algae. Very little gets wasted to the outside.

Nitrogen

The most significant, and apparently "limiting" nutrient in the picture is fixed nitrogen, a critical element in the construction of all proteins. This why corals also capture prey and assimilate solid matter containing nitrogen.

Somewhat paradoxically, coral reefs are intolerant of liquid nutrient enrichment as it comes, for example, in run-off from agriculture or sewers (which may also cause smothering algae blooms). Corals need to have the nutrient converted into solid form. And this is where the fish comes in.

In this context, nutrients arrive in the sea from various sources in land, some diffuse, some point-like, in the form of run-off from rivers and seepage of ground-water and discharge from sewers. Under normal circumstances, these nutrients pass through mangrove or seagrass areas before reaching the reef. It is these plants that are capable of utilizing the dissolved nutrients and incorporate them into living matter whereby it enters the food-web,

passing through plankton and ultimately ending up in the biomass of fish.

Of the dissolved forms of fixed N, ammonia is by far the most easily available for uptake from the water by the symbionts. Since living fish constantly excrete ammonia from their gills, it has been suggested that removing major amounts of fish from the system might ultimately deprive corals of needed nutrients.

Differences

If one looks closer at the major coral reef systems in the world, it soon becomes obvious that there are profound differences in their species richness and composition and in the dynamics and resilience of the ecosystems. For

3 X-RAY MAG : 17 : 2007 EDITORIAL FEATURES TRAVEL NEWS EQUIPMENT BOOKS SCIENCE & ECOLOGY EDUCATION PROFILES PORTFOLIO CLASSIFIED

ecology

NOAA Fisheries Service has listed elkhorn, Acropora palmata (right) and staghorn corals Acropora cervicornis (far right) as threatened under the Endangered Species Act

example, the Carribbean has only 28 percent of the number of fish species and 14 percent of the number of coral species found on the Great Barrier Reef. This is a striking difference, which is largely down to a biogeographic legacy of the evolutionary history of isolation and loss of taxa in the Caribbean basin. This leaves the Carribbean reefs much more vunerable to the effects of human impacts and possible catastrophic phase shifts.



In the Caribbean, several critical functional groups are missing or represented by only a handful of species

Guilds & Functional groups

It is time to introduce a bit of terminology. In biology, guilds are groups of species in a community that exploit the same set of resources in a similar manner. but are not necessarily closely related taxonomically. In marine ecology, the related buzz term is functional group, which denotes a collection of species performing a similar function. Fish functional groups are generally synonymous with guilds of species from different trophic levels within a food chain (for example, predators and herbivores), reflecting their role as a major conduit for the flow of energy on reefs.

In the Caribbean, several critical functional groups are missing or represented by only a handful of species. There are, for example, no three-dimensional bottle-brush species and just one species of staghorn coral and one tall, tabular coral, elkhorn. Importantly, these are the dominant habitat-creating functional groups on healthy reefs in both the Indo-Pacific and Caribbean.

Batfish are herbivores that help keep reefs clean of algae and instrumental in reef recovery Today, many areas have effectively lost not only these two species, but also two critical functional groups and two major shallowwater reef habitats: the elkhorn palmata zone and the staghorn cervicornis zone. For fishes, the composition of functional groups on Caribbean reefs is also markedly different from that of the Great Barrier Reef. Nocturnal and diurnal planktivores, in particular, are greatly under-represented in the Caribbean.

In 2003, more than half the reefs sampled on the Great Barrier Reef had less than 10 percent cover.

High diversity undoubtedly provides the potential for functional redundancy. However, even in high-diversity systems redundancy in critical functional groups can be limited. What does this mean in plain language? Let's look at a metaphor: Human cities, towns and villages. In a big city—the diverse and healthy coral reef—there are many players performing the same roles in parallel. There are many bakers, smiths, etc., all having a functional part

in the fabric of society and all taking part in the flow of the economy. If one goes out of business, there are others to take over, the society doesn't collapse; it adapts. You find another bakery if the one on the corner goes out of business or go to the supermarket instead. This constitutes the functional redundancy in the system.

But if all the bakers close, and the supermarket stops stocking bread, and it is essential to your survival, then what do you do? You can have a town full of other sorts of stores, but you can't buy bread at a bookstore or a plumber's. That's when you have a high-diversity system with limited redundancy in critical functional groups. You move to another town—or die.

And this is the problem for many small villages in Europe. They hang on while all their shops close, one by one, since they can't cope with the competition from elsewhere. Once they lose their last supermarket, school, post office, pharmacy, bakery—which together constitute a form of economical functional group—the town starts to die as it stops functioning, and people have

Foureye butterflyfish (*Chaetodon capistratus*) in a colony of staghorn coral. Some butterflyfishes feed primarily on corals by carefully picking individual polyps off the colony. The presence of butterflyfishes has been proposed as a means to assess the health of a coral reef system; in this role, they are known as an indicator species

to leave. It is the same case with reefs in our case story with the sea urchins, following the depletion of fishes. They became the principal herbivores on many Caribbean reefs, and they prevented the rapid phase shift to dominance by macro-algae that was precipitated by the die-off of Diadema.

Functional Groups & Resilience

Three functional groups play different and complementary roles in preconditioning reefs to permit recovery of corals. These three groups—bioeroders, scrapers and grazers—are a critical source of both resilience and vulnerability to phase shifts.

Bioeroding fishes remove dead corals exposing the hard, reef matrix for settlement of coralline algae and corals.

Ecosystem resilience is

the capacity of an ecosystem to tolerate disturbance without collapsing into a qualitatively different state that is controlled by a different set of processes.

Scrapers directly remove algae and sediment by close cropping, facilitating settlement, growth and survival of coralline algae and corals.

Grazers remove seaweed, reducing coral overgrowth and shading by macro-algae.

The extent to which reefs possess these functional groups is central to their capacity to resist phase shifts, regenerate and retain critical functions in the face of disturbance. A key element in resisting phase shifts to degraded alter-

X-RAY MAG 17: 2007 EDITORIAL FEATURES TRAVEL NEWS EQUIPMENT BOOKS SCIENCE & ECOLOGY EDUCATION PROFILES PORTFOLIO CLASSIFIED

nate states is the maintenance of successful larval colonization by the full range of coral functional groups characteristic of the region.

If coral reefs are to resist phase shifts after disturbance, it is imperative that critical functional aroups of fishes, corals and other taxa are actively managed and sustained.

Meeting the challenge

Much has been lost, and some of it forever, but much remains to be saved. Management of functional groups represents a radical departure from previous management philosophies. For example, wise management of herbivorous fishes can facilitate the regeneration of reefs after large-scale disturbances such as bouts of bleaching or disease that are impossible to regulate locally.

But it is imperative to scale up management and governance systems to secure the future of functional groups and their roles in supporting the resilience of coral reefs. Also the management of no-take areas (NTAs)—where fishing and other human activities are prohibited—are an increasingly prevalent approach to

"Today, a new generation of Caribbean researchers and managers may never have seen a decent stand of Caribbean Acropora coral, a manatee or a large shark, nor can they remember the destruction wrought in the 1970s by a million sea urchins per kilometre of coastline."

D.R. BELLWOOD ET AL

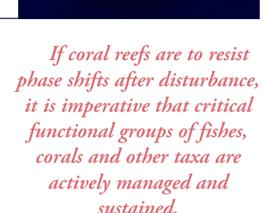
The isolation of oceanic reefs renders them particularly vulnerable to loss of local broodstocks. On degraded reefs, the local loss of brood stocks is likely to select against self-seeding species and to shift the taxonomic composition of recruits in favour of those with longer planktonic durations, with potentially far-reaching consequences for community structure.

coral reef management. If they are adequately enforced, NTAs provide a spatial refuge from harvesting. Importantly, such protection may also permit critical functional groups to persist, and thus contribute to local ecosystem resilience.

However, even the largest NTAs in the world are not self-sustaining. because they are still too small relative to the scale of natural and human disturbances, and to the dispersal distances of many larvae and migrating adults. The rate of establishment and size of NTAs as a tool for resilience management needs to be hugely increased. The expansion of NTAs in 2004 from five percent to 33 percent of the Great Barrier Reef Marine Park in Australia, with a parallel focus on improving water quality, provides a good model.

Choosing the right areas to protect

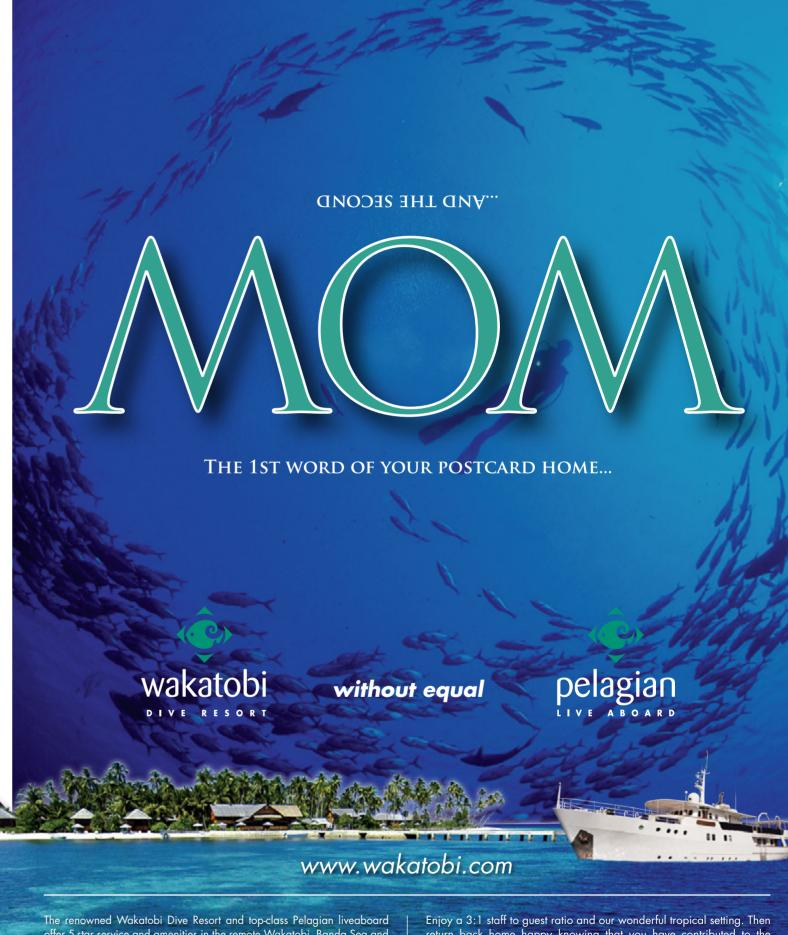
Hotspots, areas of exceptional species richness, are one of the most frequently identified taraets for the protection of marine ecosystems. However, there are several lines of evidence to suggest that cool spots, areas of low species richness, are more vulnerable. Low-diversity reefs, such as in the Caribbean Basin. the Eastern Pacific and many high-latitude or remote locations in the Indo-Pacific have low functional redundancy where functional groups may be



represented by a single species. As explained above, in these systems even minor changes in biodiversity can have a major impact.

Acknowledgements

Substantial parts of this article is a popularisation that rests heavily on Confronting the Coral Reef Crisis by D.R. Bellwood, T.P. Hughes, C. Folke and M. Nyström in Nature, volume 429



offer 5-star service and amenities in the remote Wakatobi, Banda Sea and Komodo areas of Eastern Indonesia – a region blessed with the world's most pristine and marine-rich reefs!

return back home happy knowing that you have contributed to the protection of this last marine wonder world The most amazing resort you will visit. Ever.

